Aisys[™] CS² Online Product Training

GE Healthcare Education Services Customer Support



Welcome to the Healthcare Learning System!

Please follow the steps below to access your online training modules.

Access Instructions – follow the below 6 simple steps!

1) Go to:

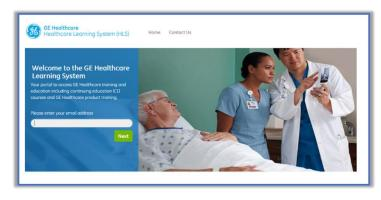


1. Go to: his.gehealthcare.com



OR SCAN QR CODE to go to the Healthcare Learning System

2) Redeem Code:



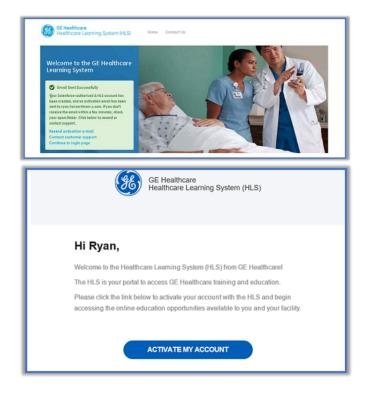
GE Healthcare Healthcare Learning System (HLS) Home Centect Us	
Redemption Code	
Access GE Healthcare Training and Education	
We recognize the system account for bascheel@uwmalumn.tom . After entering your Redemption Code below, you will be pro If you believe you have an existing account and would like to try a different e-mail address, please click the Back button.	ampted to login.
Enter your code here.	
Back	Continue
	Need assistance? Contact us now

- 2. Click on Redeem Code
- 3. Enter your e-mail address
- 4. Enter the Redemption Code: **GEHC-AISYSCS2**
- 5. Click Continue

3) Register:

" First Nam		
• Ema		
	1 (
	£	
	For the required password otheright, passwords must be at least 8	
	-Please Select One-	
Facility	Select Your Facility	
	E Facility Not Listed	
	Choose	
State/Region/Province		
Preferred Language	English (en)	
	arning System (HLS) Home Contact UL	
GE Healthcare Healthcare Lea gister Ne	anning system treat	
Healthcare Le	anning system treat	
) Healthcore Le	anning system treat	
jister Ne	w User	
jister Ne	ew User	
I decidence Lei gister Nei lecse verify yc Reit Hame Leath Faith Comp Spiral Case	Annu go y service house. Annu Line Constantion Delater. Annu Information	Access Caution and Englishedian Terms
Headthcare Lei	Annu go go go annu fraca. Text USect Text Information below: Annu Mannu Mannu Laka Kator Say Mannu Mannu Laka Kator Say Mannu Mannu Laka Kator Say Mannu Mannu Laka Kator Say Mannu Laka Kato	by the organization with which you are associated, and your
Headthcore Lei	Annu go y service house. Annu Line Constantion Delater. Annu Information	by the organization with which you are associated, and your cy. You agree that QE may share information about you with the courses for which you are registered, and your training.
Headthcore Lei	winning of y and in the and w User International Sectors International Sectors Internat	by the organization with which you are associated, and your cy. You agree that GE may share information about you with

4) Check E-Mail:



6. First-time users will need to complete the registration form* and click Continue, then confirm your information. Use the facility field to search for your location by name or address. If you cannot locate your facility, check the 'Facility Not Listed' box and enter your facility's name and address in the fields provided.

If at this stage you are directed to the login page, it indicates that you are a returning user of GE Online Training. Please login with your email address and password. If you cannot remember your previously used password, please select the Forgotten Password link.

*passwords must be 8 characters long and contain all four of the following, lowercase, uppercase, numeric and a special character (\$, #, ! etc.)

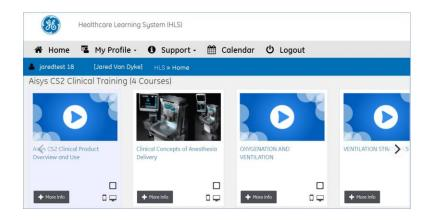
- You should have received a separate e-mail from: <u>gehc.logondonotreply@ge.com</u>
- 8. Click the link in this e-mail to activate your account

5) Log In:

(GE Healthcare Healthcare Learning System (HLS)
	Ernail Address
	Remember Me Forgot Password? SIGN IN
	© 2017 GE - All rights reserved. PRANCY POLICY TERMS AND CONDITIONS

9. Enter your e-mail address and the password you just created

6) Access Your Training:



10. Listed in the **Catalogue** tab will be all the courses that you have access to.

Course you have previously enrolled in can be viewed from the My Courses tab.

After completing a course, you can print certificates from the Learning History.

HLS Customer Support Team GE Healthcare, Education Services Email: <u>geeducation@ge.com</u>